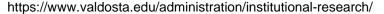


ENROLLMENT NEWSLETTER FOR FALL 2021

VALDOSTA STATE UNIVERSITY | OFFICE OF INSTITUTIONAL RESEARCH





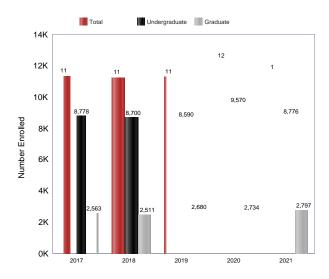


This information has been compiled by the Office of Institutional Research in an effort to provide useful and timely information to the Valdosta State University community. This information will be updated each semester, upon the availability of official data. Please contact the Office of Institutional Research with any questions regarding this publication.

FALL 2021 ENROLLMENT

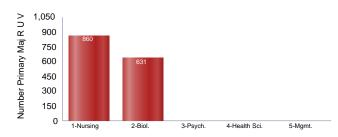
Total Enrollment, Fall 2017-21

Total Enrollment by Gender and Ethnicity, Fall 2021



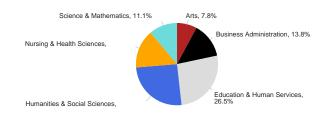
Ethnicity	Female	Female %	Male	Male %	Total	Total %
American Indian or Alaska Native	15	0.2%	3	0.1%	18	0.2%
Asian	103	1.3%	74	2.1%	177	1.5%
Black or African American	2,980	37.3%	1,237	34.4%	4,217	36.4%
Hawaiian/Pacific Islander	11	0.1%	2	0.1%	13	0.1%
Hispanic	709	8.9%	351	9.8%	1,060	9.2%
Multiracial	285	3.6%	145	4.0%	430	3.7%
Unknown	50	0.6%	33	0.9%	83	0.7%
White	3,829	48.0%	1,746	48.6%	5,575	48.2%
Total	7,982	100.0%	3,591	100.0%	11,573	100.0%

Total Enrollment by 5 Largest Declared Majors,Fall 2021



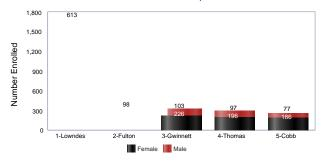
Note: Abbreviations used for space saving.

Total Enrollment by College, Fall 2021



Note: The College of Humanities & Social Sciences includes undecided majors. Pre-business students are included in Business Administration. Pre-nursing students are included in Nursing.

Total Enrollment by Georgia Counties with Highest Enrollment and Gender, Fall 2021



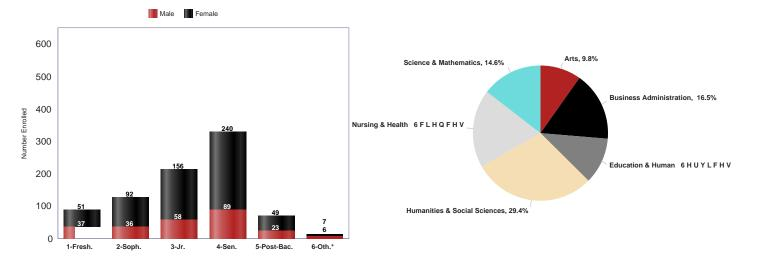
Total Enrollment by Residency, Fall 2021

Total

Source: VSU OIR Analysis of ADC Enrollment, December 2021.

Undergraduate Adult Learners by Classification and Gender, Fall 2021

Undergraduate Adult Learners by College, Fall 2021



*Includes Joint Enrolled and Transient

Undergraduate Adult Learners by 5 Largest Declared Majors, Fall 2021

¹⁻Organization4s.0.145 grao-s67Q BT /T1_0 5.195 Tf 332.002 639.7.e8261489742 8V593.208 chonrH1